Minimizing Completion Time for Loop Tiling with Computation and Communication Overlapping

Georgios Goumas, Aristidis Sotiropoulos and Nectarios Koziris

National Technical University of Athens, Greece Department of Electrical and Computer Engineering Division of Computer Science

Computing Systems Lab

www.cslab.ece.ntua.gr nkoziris@cslab.ece.ntua.gr

Overview

Minimizing overall execution time of nested loops on multiprocessor architectures using message passing

How?

Loop Tiling for parallelism

+

Overlapping otherwise *interleaved communication* and pure *computation* sub-phases

Is it possible?

s/w communication layer + hardware should assist

OVERALL SCHEDULE IS LIKE A PIPELINED DATAPATH!

What is tiling or supernode transformation?

- Loop transformation
- Partitioning of iteration space J^n into n-D parallelepiped areas formed by n families of hyperplanes
- Each tile or supernode contains many iteration points within its boundary area
- Tile is defined by a square matrix H, each row vector h_i perpendicular to a family of hyperplanes
- Dually, tile is defined by n column vectors p_i which are its sides, $P=[p_i]$

It holds
$$P = H^{-1}$$

Multilevel Tiling: Tiling at all levels of memory hierarchy!

✓ to increase reuse of register files
✓ to increase reuse of cache lines (tiling for locality)
✓ To increase locality in Virtual Memory

and at the **upper** level:

✓ Tiling to exploit parallelism !

Why using tiling for parallelism?

• Increases Grain of Computation –

Reduces synchronization points (atomic tile execution)

• Reduces overall communication cost (increases intraprocessor communication)

TRY TO FULLY UTILIZE ALL PROCESSORS (CPUs !!!)

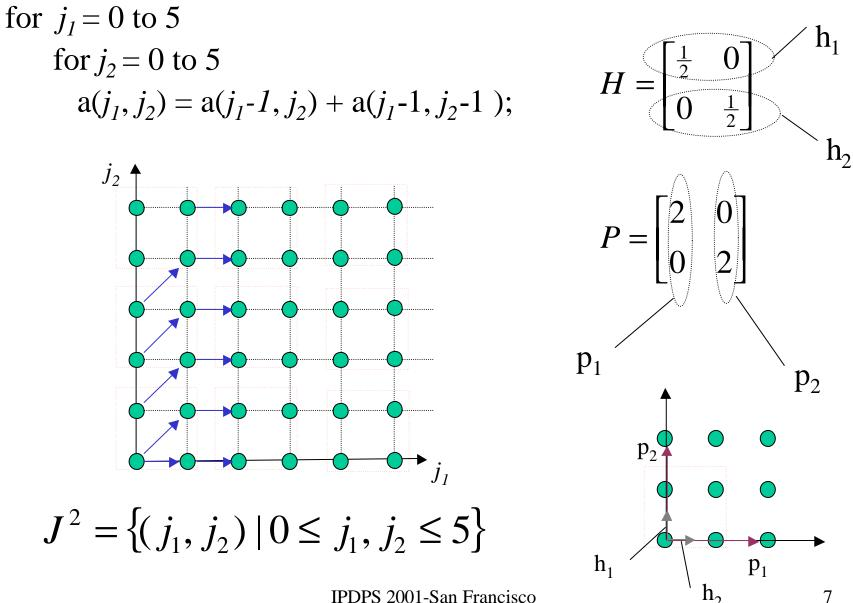
Tiling Transformation

Tiles are atomic, identical, bounded and sweep the index space

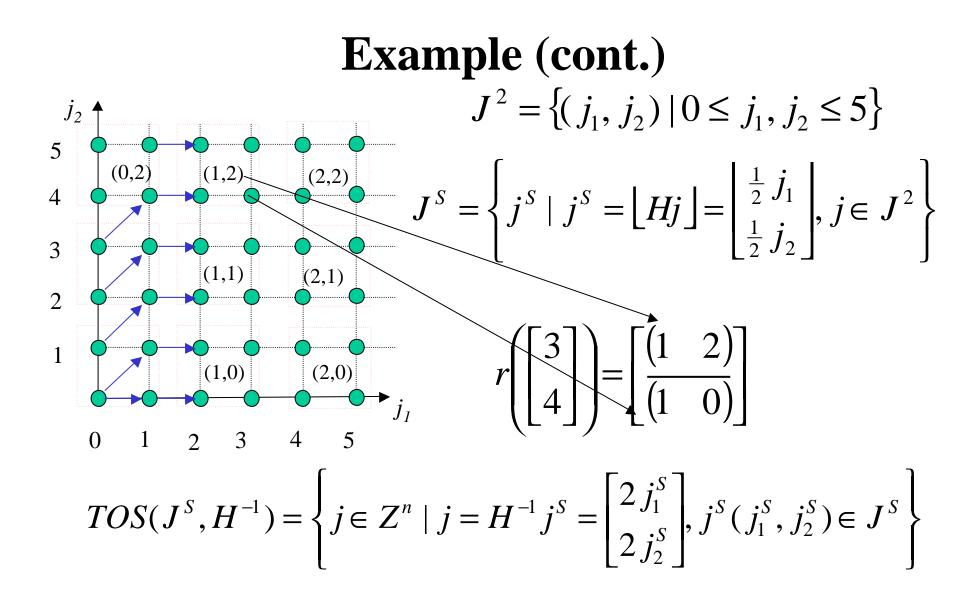
$$r: Z^{n} \to Z^{2n}, r(j) = \begin{bmatrix} \left\lfloor Hj \right\rfloor \\ j - H^{-1} \left\lfloor Hj \right\rfloor \end{bmatrix}$$

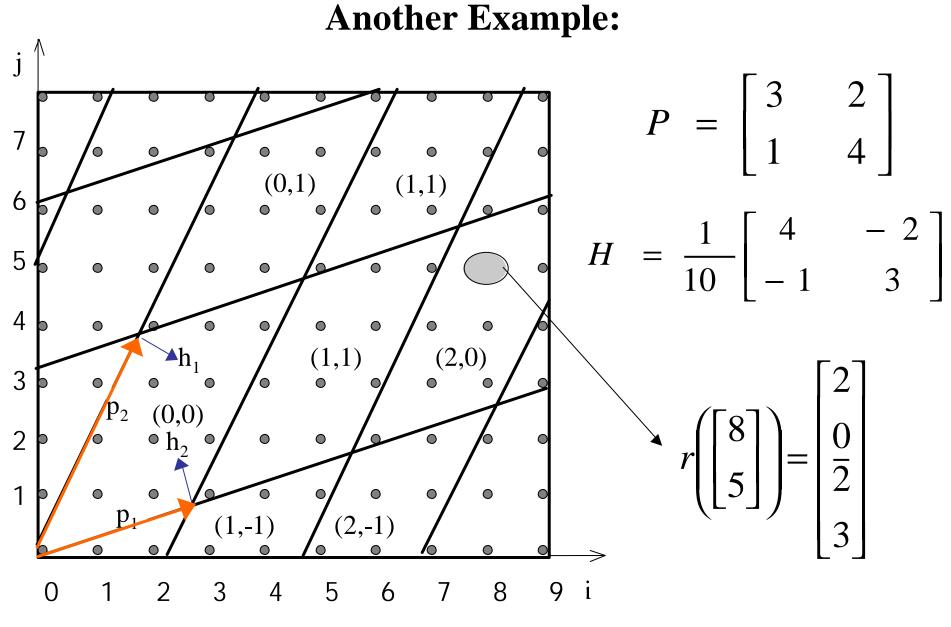
 $\begin{bmatrix} Hj \end{bmatrix}$ identifies the coordinates of the tile that *j* is mapped to $j - H^{-1} \begin{bmatrix} Hj \end{bmatrix}$ gives the coordinates of *j* within that tile relative to the tile origin

Example: A simple 2-D Tiling



IPDPS 2001-San Francisco





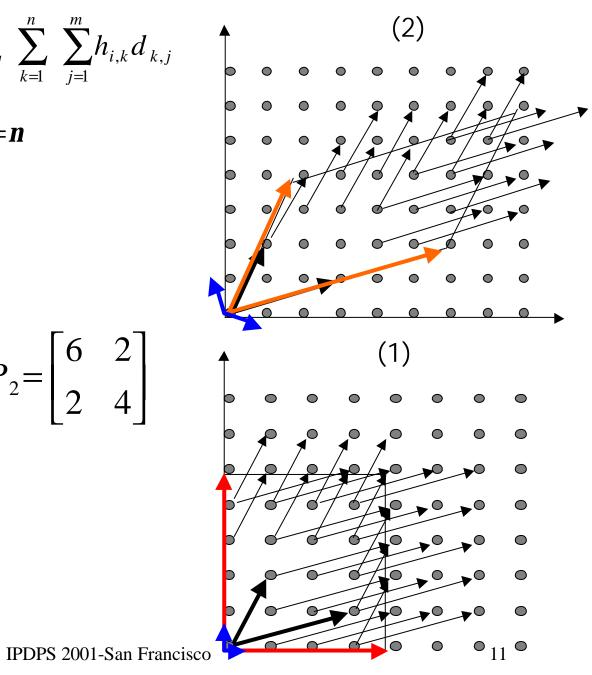
IPDPS 2001-San Francisco

Tile Computation - Communication Cost

The number of iteration points contained in a supernode j^s expresses the *tile computation cost*.

The *tile communication cost* is proportional to the number of iteration points *that need to send data to neighboring tiles*

$$\begin{aligned} \text{Minimise } V_{comm}(H) &= \frac{1}{|\det(H)|} \sum_{i=1}^{n} \sum_{k=1}^{n} \sum_{j=1}^{m} h_{i,k} d_{k,j} \\ \text{Subject to } V_{comp}(H) &= \frac{1}{|\det(H)|} = \mathbf{n} \\ HD \geq 0 \end{aligned}$$
$$\begin{aligned} D &= \begin{bmatrix} 3 & 1 \\ 1 & 2 \end{bmatrix}, P_{1} = \begin{bmatrix} 4 & 0 \\ 0 & 5 \end{bmatrix}, P_{2} = \begin{bmatrix} 6 & 2 \\ 2 & 4 \end{bmatrix} \\ V_{comp1} = V_{comp2} = 20 \\ V_{comm1} = 27, V_{comm2} = 19 \end{aligned}$$



Objectives when Tiling for Parallelism

Most methods try to:

Given a computation tile volume, try to minimize the communication needs

Re-shape Tiles = reduce communication

But, how about iteration space size and boundaries? Objective is **to minimize overall execution time**

....thus we need efficient scheduling

Scheduling of Tiles

If $HD \ge 0$, tiles are atomic and preserve the lexicographic execution ordering

How can we schedule tiles to exploit *parallelism*?

Use similar methods as scheduling loop iterations!

Solution: LINEAR TIME SCHEDULING of TILES

What about **space** scheduling?

Solution: CHAINS OF TILES TO SAME PROCESSOR

Linear Schedule

$$t_{j} = \left\lfloor \frac{\Pi j + t_{0}}{disp\Pi} \right\rfloor, where t_{0} = -\min(\Pi i), i \in J^{n}$$

$$t_{j^{s}} = \left\lfloor \frac{\Pi j^{s} + t_{0}}{disp\Pi} \right\rfloor$$

Which is the optimal??

For non-overlapping schedule: $? = [1 \ 1 \ 1...1]$

For coarse grain tiles, all iteration dependencies are contained within a tile area.

Coarse grain ?

VERY FAST PROCESSORS

COMMUNICATION LATENCY

COMM TO COMP RATIO SHOULD BE MEANINGFUL

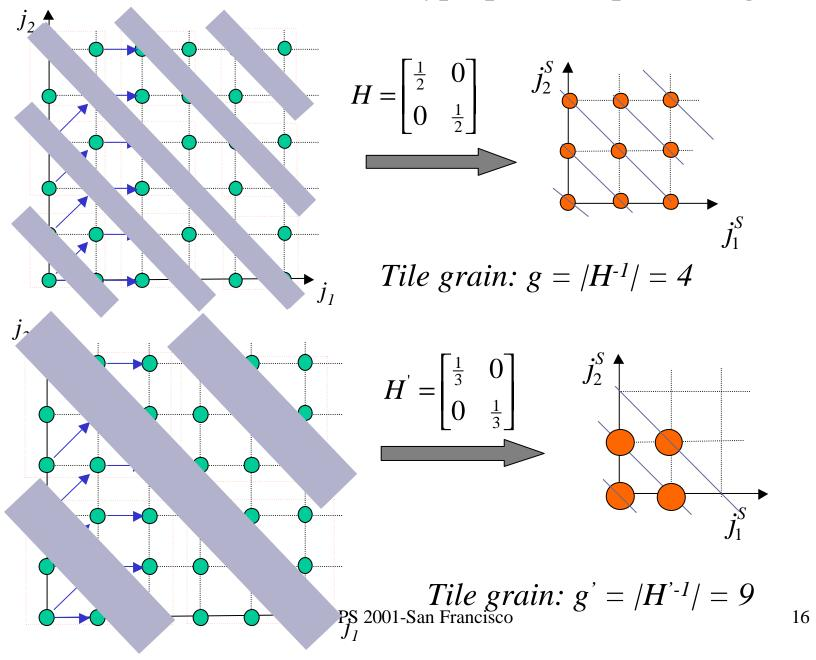
Supernode dependence set contains only unitary dependencies,

In other words, every tile communicates with its neighbors, one at each dimension

For these unitary inter-tile dependence vectors:

Optimal? is [1 1 1...1] IPDPS 2001-San Francisco

? he total number P of time hyperplanes depends on g:



Each tile execution phase involves two sub-phases:

a) compute and

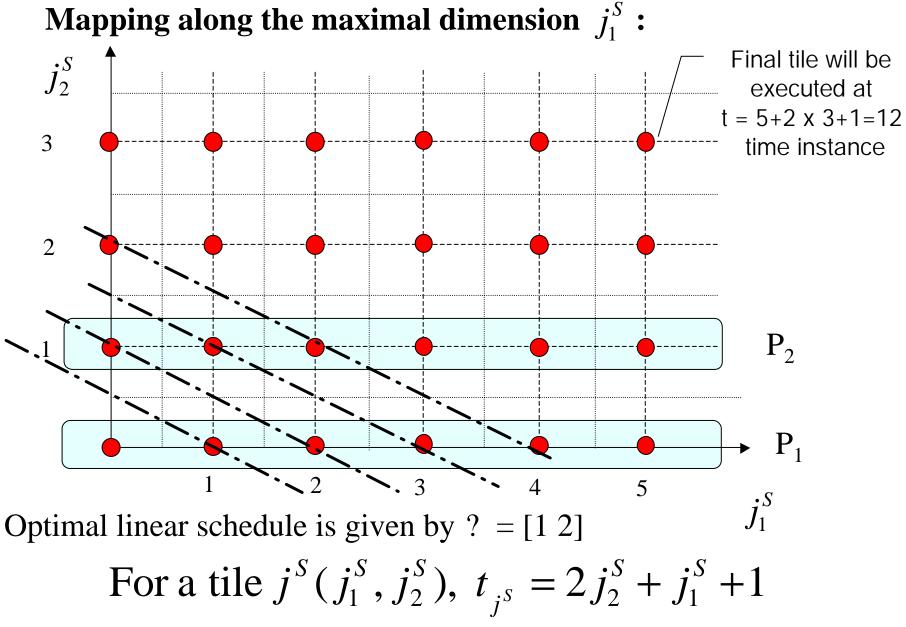
b) communicate results to others

How many such phases?

P(g), where P(g) the number of hyperplanes

total execution time: $T = P(g) (T_{comp} + T_{comm})$, where: $T_{comp} = gt_c$ the overall computation time for all iterations within a tile T_{comm} : the communication cost for sending data to neighboring tiles

$$T_{comm} = T_{startup} + T_{transmit}$$



Unit Execution Time – Unit Communication Time GRIDS

GRIDS are task graphs with unitary dependencies ONLY!

Optimal time schedule for UET-UCT GRIDS is found to be:

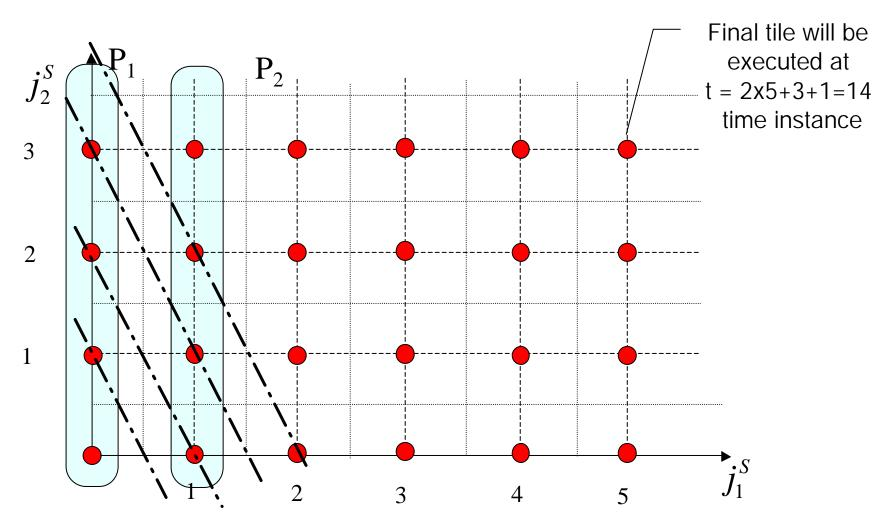
Assume each supernode is a task.

Overlapping Tile Schedule is like a UET-UCT GRID scheduling problem!

The optimal time schedule for tile $j^{s}(j_{1}^{s}, j_{2}^{s}, ..., j_{n}^{s})$ is :

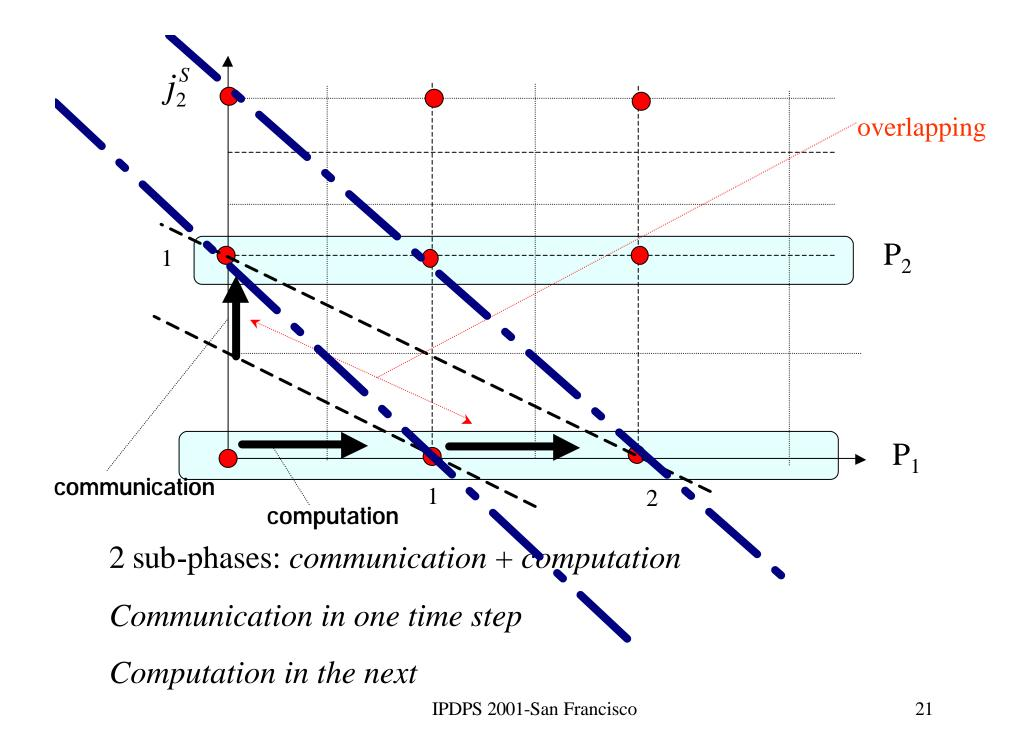
$$2\sum_{\substack{i=1\\i\neq k}}^{n} j_i^{s} + j_k^{s}, \text{ where } k \text{ is the "largest" dimension}$$

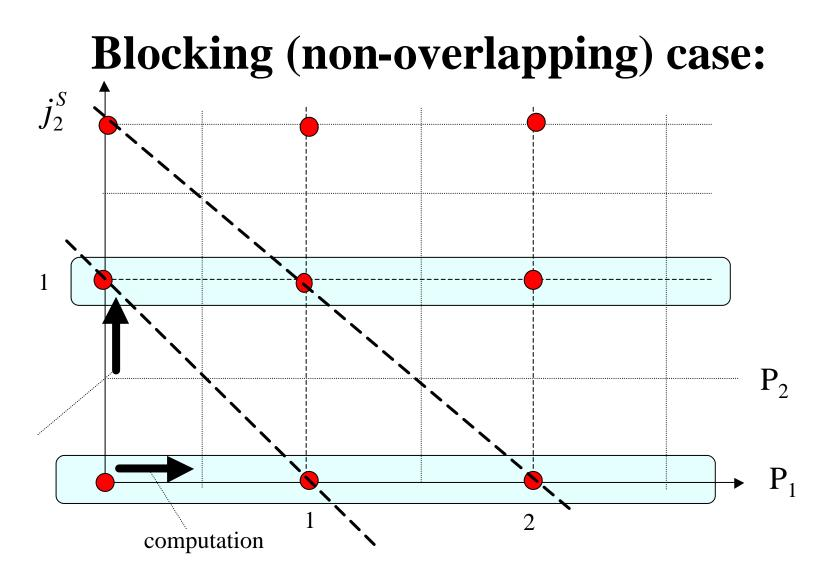
We map all tiles along k dimension to the same processor



Mapping along the non-maximal dimension j_2^s :

linear schedule now is given by ? = [2 1]. WORSE than before





communication + computation in each time step

Non overlapping case

Each timestep contains a *triplet* of receive-compute-send primitives Or, equivalently:

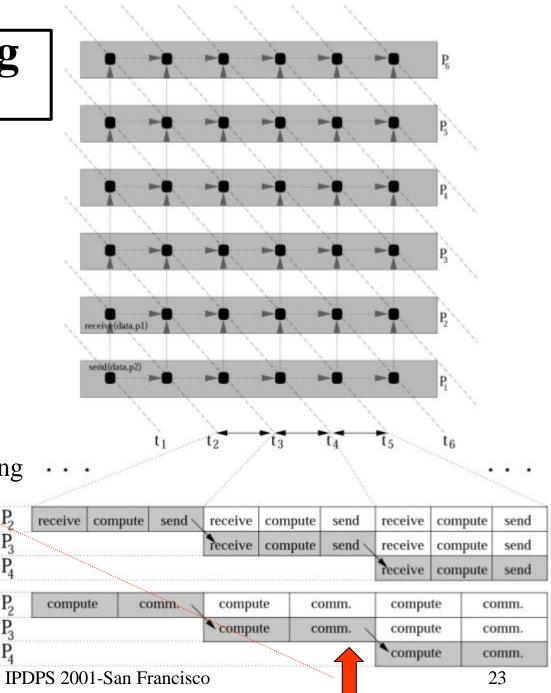
Compute-communicate

There exists time where every proc is only sending or receiving! P_2

 P_3 P_4

 P_2 P_3 P_4

BAD processor utilization!



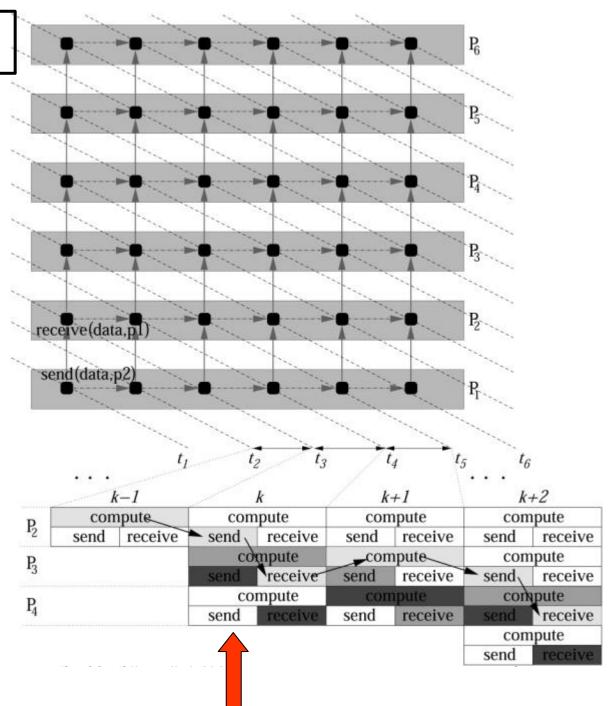
Various levels of computation to communication overlapping:

Send(data,k-2) Compute(data	Receive(data,k) ata.k-1)	Send(data,k-1)	Receive(data,k+1)			Receive(data,k)	Compute(data,k)	Send(data,k
		Compute(data,k)		Send(data,k)	Receive(data,k+2)]		
Receive(data,k)				Compute	(data,k+1)]		
Compute(data,k-1)	Receive(data,k+1)							
Send(data,k-2)	Compute(data,k)	Receive(data,k+2)						
	Send(data,k-1)	Compute(data,k+1)						
		Send(data,k)						
<u>.</u>								
	assed with ideal Ove	rlapping —	1			i		
1	Time nass	ed with Communic	ation and Computatio	n Overlapping	•			

Overlapping case

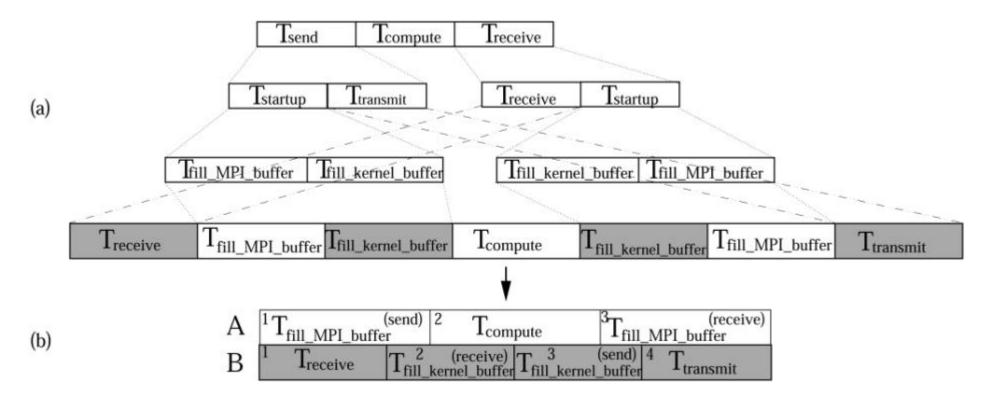
Each timestep is (ideally) **either** a **compute** or a **send+receive** primitive

Every proc computes its tile at *k* step and receives data to use them at *k*+1 step, while sends data produced a *k*-1 step



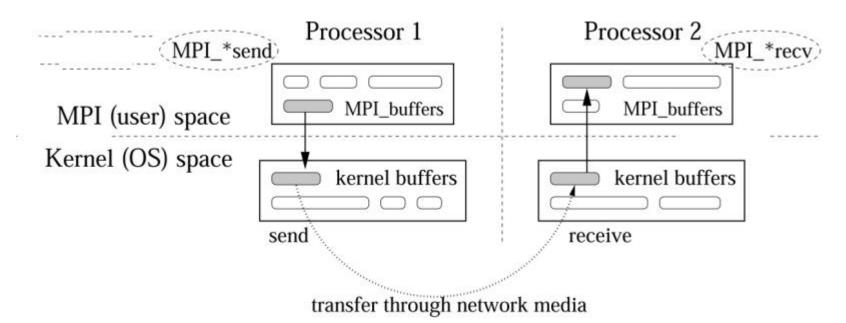
In Depth analysis of a time step

However, there exists non-avoidable startup latencies:



Thus overall time $T = P'(g) \max(A_1 + A_2 + A_3, B_1 + B_2 + B_3 + B_4)$

Communication Layer Internals



Buffering + copying from user to kernel space

Sending through syscal + transmitting through media

Startup latency unavoidable (at the moment!)

But what about writing to NIC and transmitting? (at least not the process job, but the kernel's! Steals CPU cycles anyway!) IPDPS 2001-San Francisco

Experimental Results

- Linux Cluster (16 nodes + Ethernet 100Mbps + MPICH)
- Test app: *single statement triple nested loop*

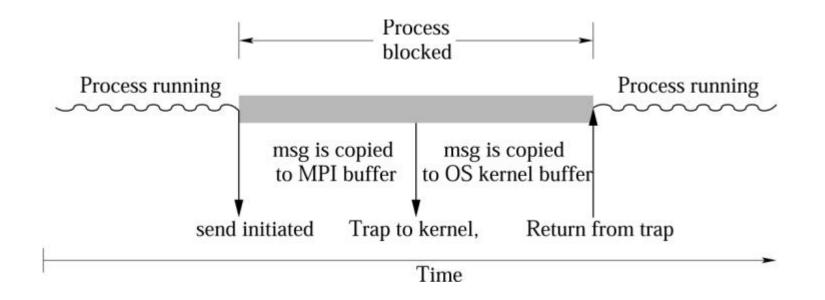
with rectangular tiling

- k dimension is the largest one
- Each tile is a cube with *ij*, *ik* and *kj* sides
- Mapping along *k* dimension, so:
 - Every processor in the *ij* plane (tile coordinates (*i*,*j*):
 - 1. Receives from neighbors (i-1, j) and (i, j-1)
 - 2. Computes
 - 3. Sends to neighbors (i+1, j) and (i, j+1)

Timing and Extra buffering for the overlapping case:

TIME k-1 k+1 k receive(from_proc(i-1,j), k) receive(from_proc(i-1,j), k+1) receive(from_proc(i-1,j), k+2) receive(from_proc(i,j-1), k) receive(from_proc(i,j-1), k+1) receive(from_proc(i,j-1), k+2) compute(proc(i,j), k-1) compute(proc(i,j), k) compute(proc(i,j), k+1) send(to_proc(i+1,j), k-2) $send(to_proc(i+1,j), k-1)$ send(to_proc(i+1,j), k) send(to_proc(i,j+1), k-2) send(to_proc(i,j+1), k-1) send(to_proc(i,j+1), k) receive(from_proc(i,j-1), k+1) receive(from_proc(i-1,j), k+1) send(to_proc(i+1,j), k-1) send(to_proc(i,j+1), k-1) receive(from processor, time to be used) send(to processor, time produced) **IPDPS 2001-San Francisco**

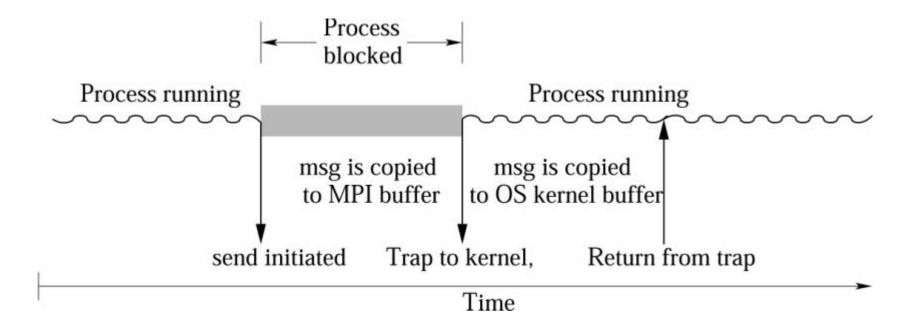
Blocking primitives



blocking case

```
For i = 0 to max_i_tile-1
For j = 0 to max_j_tile-1
    ProcB(i, j)
where ProcB(i, j) is:
    for k = 0 to max_k_tile-1
{
    MPI_Recv (T(i-1, j), results (T(i-1,j), k);
    MPI_Recv (T(i, j-1), results (T(i, j-1), k);
    compute();
    MPI_Send (T(i+1, j), results (T(i, j), k);
    MPI_Send (T(i, j+1), results (T(i, j), k);
}
```

Non-blocking primitives



non-blocking case

```
For i = 0 to max i tile-1
For j = 0 to max_j_tile-1
  ProcNB(i, j)
where ProcNB(i, j) is:
 for k = 0 to max_k_tile-1
MPI_Isend (T(i+1, j), results (T(i, j), k-1).&s1);
MPI_Isend (T(i, j+1), results (T(i, j), k-1), &s2);
MPI_Irecv (T(i-1, j-1), results (T(i-1, j), k+1), &r1);
MPI_Irend (T(i, j-1), results (T(i, j-1), k+1), &r2);
compute();
MPI_wait(s1); MPI_wait(s2);
MPI_wait(r1); MPI_wait(r2);
```

AxBxC (i, j, k) iteration spaces

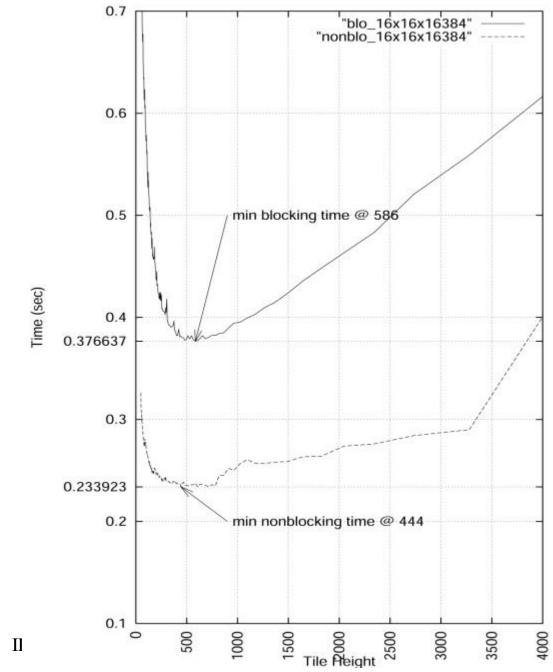
Use 16 processors: 4 processor in each dim i, j

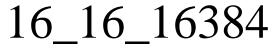
16 x16 x 16384, 16 x 16 x 32768, 32 x 32 x 4096

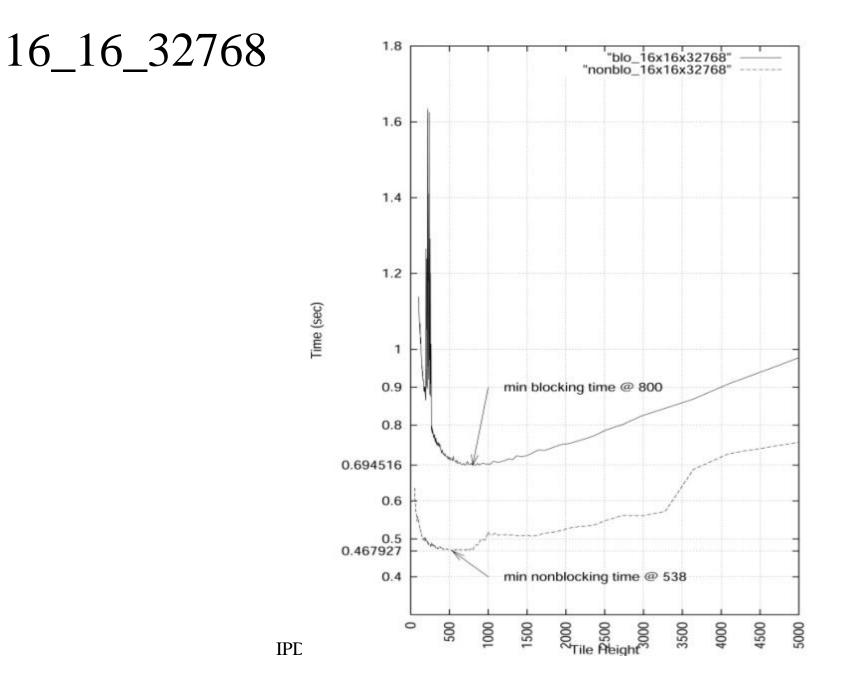
Tiles of size 4x4xV, 8x8xV, for variable V, thus variable g

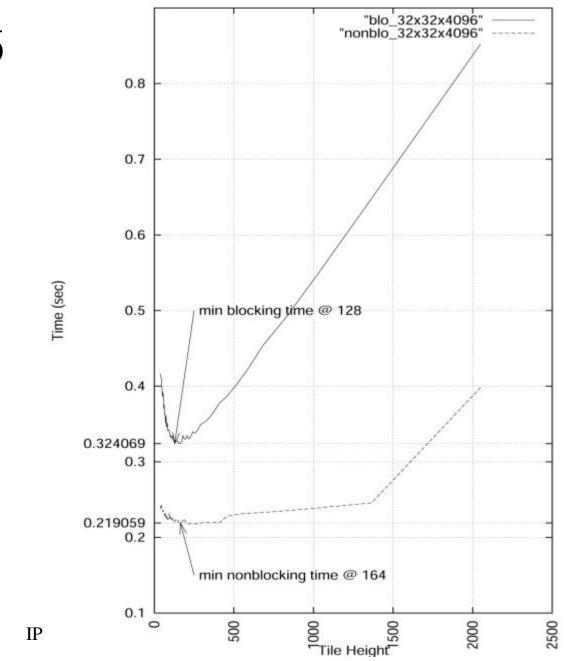
<u>Methodology:</u>

Find $V_{experimental}$, $g_{experimental}$ for which T_{min} Calculate t_c (computation for one iteration) Calculate $T_{fill_MPI_buffer}$ experimentally for $V_{experimental}$ Which is $P(g_{experimental})$ (# of hyperplanes)? Find by formula $T_{theoret}$ using $P(g_{experimental})$ Compare T_{min} and $T_{theoret}$









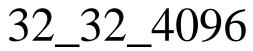


Table of Results

	i	ii	iii
index set size $(i \times j \times k)$	16×16×16384	16×16×32768	32×32×4096
V _{optimal}	444	538	164
B optimal	7104	8608	10996
t _{optimal} overlapping experimental	0.233923 sec	0.467929 sec	0.219059 sec
t _{fill MPI buf}	0.627 msec	0.745 msec	0.37 msec
P(g)	53	76	41
t _{optimal} overlapping theoretical	0.24 sec	0.507 sec	0.25 sec
difference experimental vs. theoretical	2.5%	7%	12%
t _{optimal} non-overlapping experimental	0.376637 sec	0.694516 sec	0.324069 sec
improvement overlapping vs. non-overlapping	38%	33%	32%

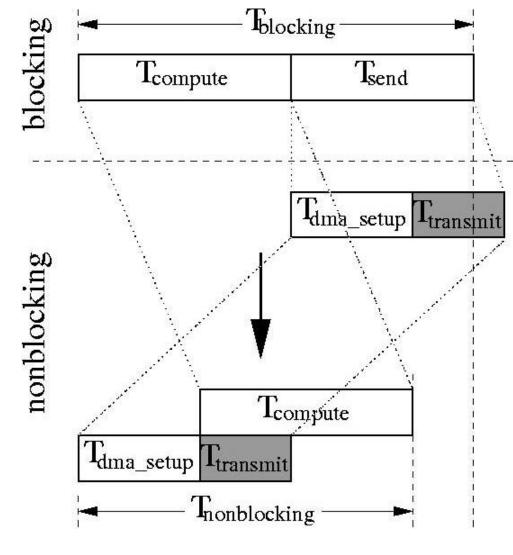
Can we find analytical expressions for $A_i(g)$, $B_i(g)$? Too difficult

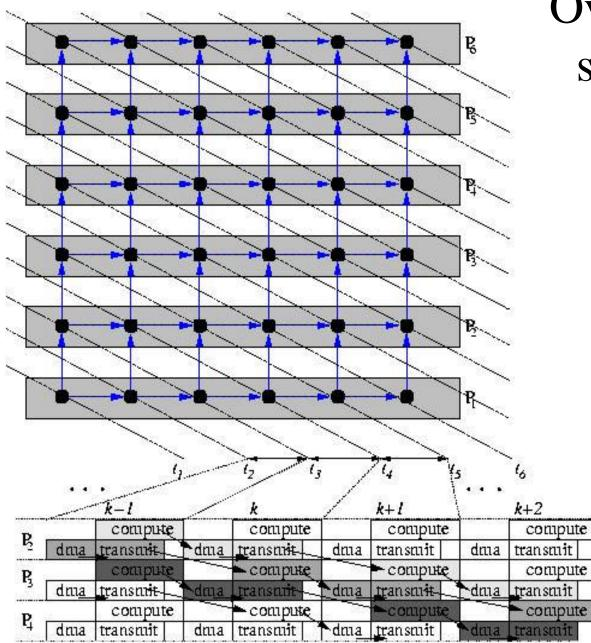
High level communication layers seem to abstract

Need lower latency layers?

zero-copy protocols +DMA

Timestep Analysis using kernel level DMA





Overlapping time schedule using DMA

Kernel Level initiation of DMA

Using DMA avoids the CPU OS cycle stealing when copying from kernel space to NIC buffers

However:

When DMA is started from kernel

•OS kernel checks the size of the user memory area segment

•OS kernel translates VM to contiguous phys (DMA needs phys mem addresses)

•OS kernel writes args and size to DMA engine registers

THUS: Data are copied from user space to contiguous kernel space mem by CPU

DMA startup latency (due to OS ops) is increasing in comparison with transmission time

Solution: USER LEVEL NETWORKING LAYER

Ongoing Work

- We use SCI (Scalable Interconnection Network) with DMA capabilities (Dolphin D330 cards)
- Two threads of control per process
- CPU does very little job, thus small startup latencies (even with DMA engine startups)
- Coarser tile grains than before!

User Level Networking

AM, FM, U-NET and BIP then VIA = standard

Messages are sent directly from user space without OS intervention

User level communication endpoints

How about starting DMA from user level?

Evolution to DMA

•It would be nice if we could write from user level directly to contiguous physical memory!

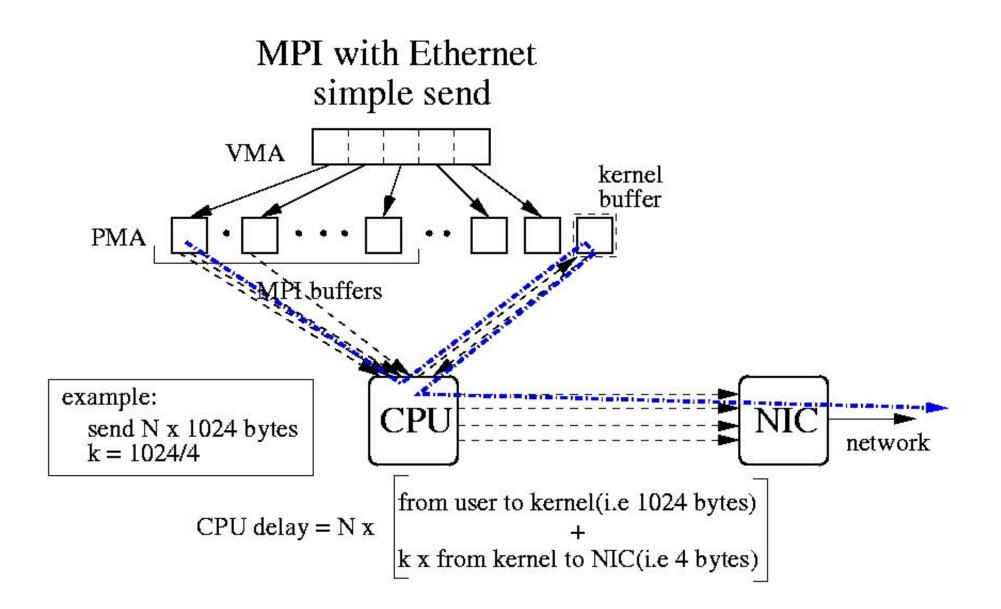
mmap "RAM device"

We save CPU from the copy to contiguous memory areas.

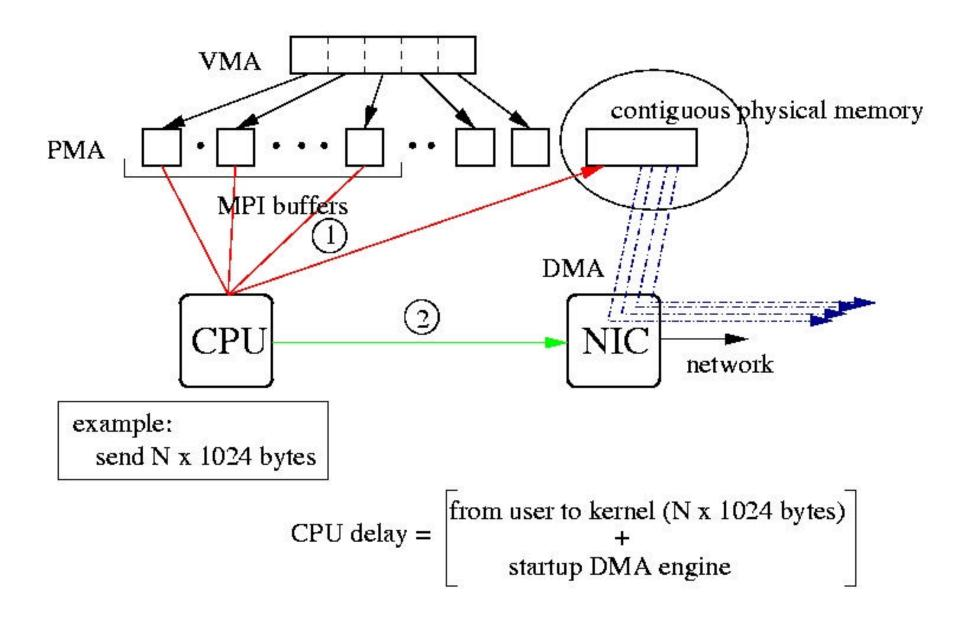
•It would be nice if we could initiate DMA from user level!

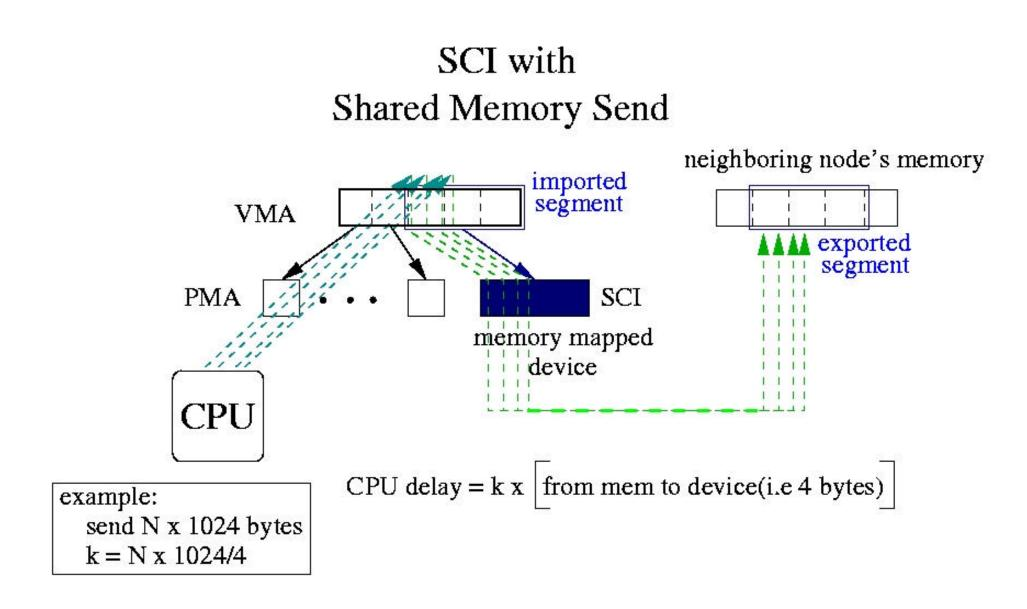
Support from OS and device

We save CPU from memory to device copy.



MPI with Ethernet DMA send





Our approach SCI with DMA send

